



SAMPLE PROJECTS



SAMPLE PROJECTS



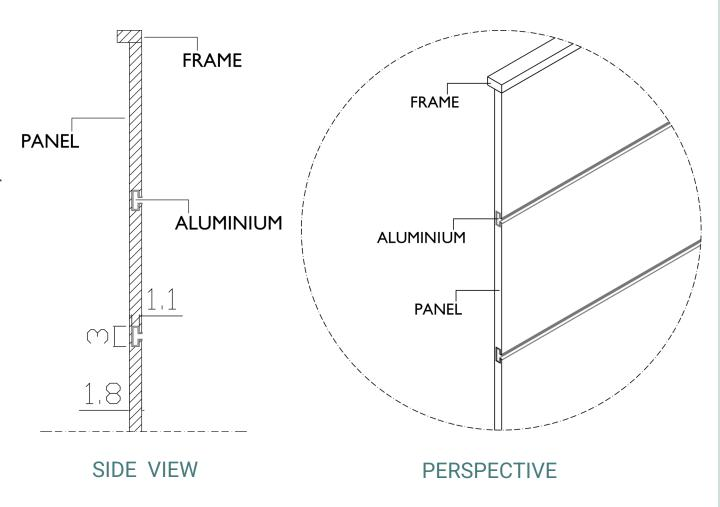
SAMPLE PROJECTS

—— TECHNICAL DETAILS OF THE SYSTEM —

Stay Cool, With Aluminium

Aluminum profiles can be placed on the panel to be used as a background by opening channels at the desired sizes and December. After that, you can create an display unit for your needs and tastes by selecting the appropriate devices for your product group from our merchandise department. You can diversify the design even more by adding applications such as coating and plastering to the wooden surface in the background and you can create the most suitable design for your brand.

- Aluminum Profile
- All Of RAL Colors
- Adjustable Measure




SPLINE HS 101




Front view





Side view



- Ø 25 mm rod
- All range of RAL colors
- Chrome coating
- Adjustable measure

SPLINE HS 102



Front view

Side view




- ☐ 30*10 mm profile
- All range of RAL colors
- Chrome coating
- Adjustable measure

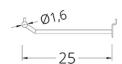
SPLINE HS 103



Front view




Side view



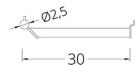
- Ø 16 mm rod
- All range of RAL colors
- Chrome coating
- Adjustable measure

SPLINE HS 104

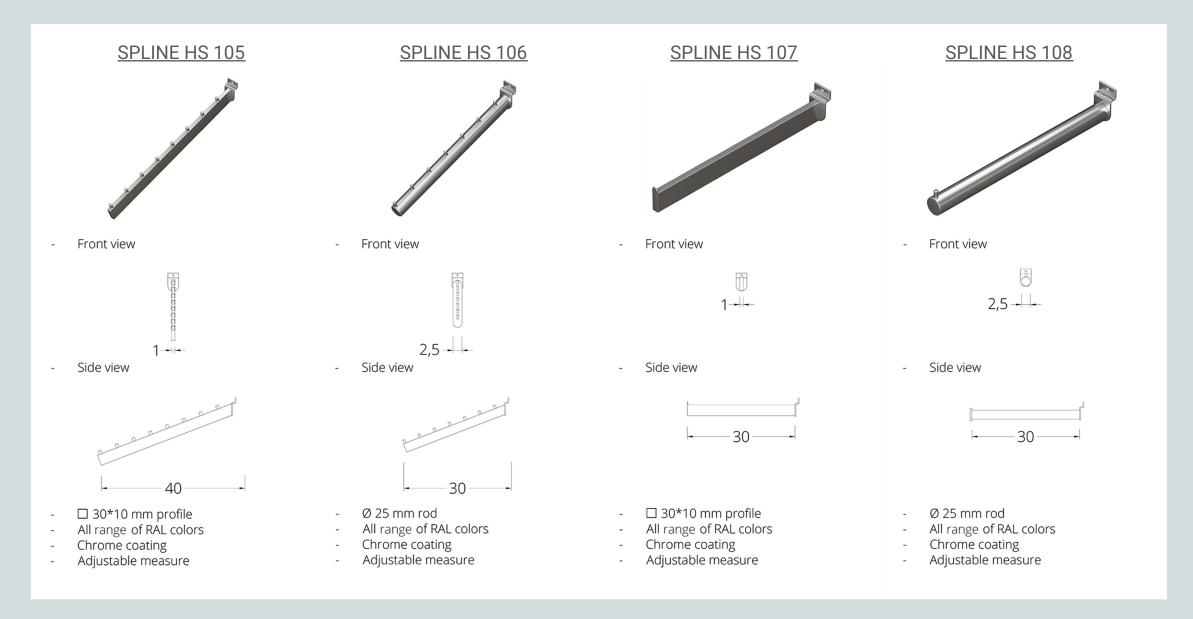


Front view





- Ø 25 mm rod
- All range of RAL colors
- Chrome coating
- Adjustable measure



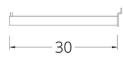
SPLINE HS 109



Front view



- Side view



- Ø 25 mm rod
- All range of RAL colors
- Chrome coating
- Adjustable measure


SPLINE HS 110



- Front view



- Side view



- Ø 6-8-10 mm rod
- All range of RAL colors
- Chrome coating
- Adjustable measure

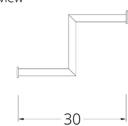
SPLINE HS 111



- Front view



Side view



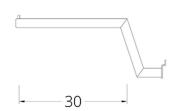
- Ø 20 mm rod
- All range of RAL colors
- Chrome coating
- Adjustable measure

SPLINE HS 112



- Front view





- Ø 25 mm rod
- All range of RAL colors
- Chrome coating
- Adjustable measure

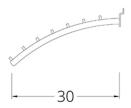
SPLINE HS 113

Front view



1,6-4-

- Side view



- Ø 16 mm rod
- All range of RAL colors
- Chrome coating
- Adjustable measure

SPLINE HS 114



- Front view



Side view



- □ 20*9 metal sheet
- All range of RAL colors
- Chrome coating
- Adjustable measure

SPLINE HS 115




- Front view



Side view

- □ 20*9 metal sheet
- All range of RAL colors
- Chrome coating
- Adjustable measure

SPLINE HS 116



- Front view




- Side view



- Ø 8 mm rod
- All range of RAL colors
- Chrome coating
- Adjustable measure

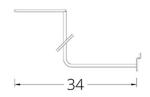
SPLINE HS 117



- Front view



- Side view



- Ø 8 mm rod
- All range of RAL colors
- Chrome coating
- Adjustable measure

SPLINE HS 118



- Front view



- Side view



- Ø 6 mm rod
- All range of RAL colors
- Chrome coating
- Adjustable measure


SPLINE HS 119



- Front view



- Side view



- Ø 25 mm rod
- All range of RAL colors
- Chrome coating
- Adjustable measure

SPLINE HS 120



Front view






- Multiple choise of colors
- Adjustable measure

SPLINE HS 121



Front view





- ±18 mm mdf
- Multiple choise of colors Adjustable measure

